

Cerberus™ FIT

Output module (230 V)

FCA1209-Z1



Output module for use in monitored output lines

- Output with potential-free relay contacts for controlling fire ventilators, air conditioning systems, elevators, doors, and control systems
- Direct integration in a monitored output line
- Two-wire installation for all cable types
- No external power supply
- Output status display
- Use in dry, dusty, or humid environments
- Different mounting options



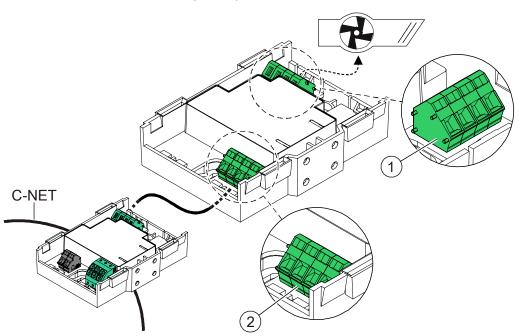
Properties

- Protected electronics
- Transparent housing, ensuring that the indicator is easy to see
- Use housing for dusty or humid environments
- Eco-friendly
 - Environmentally friendly processing
 - Reusable materials
 - Electronic parts and synthetic materials can be easily separated

Functions

- Output for potential-free contact (AC 230 V)
- Status display via an LED
- Fields of application:
 - Activation/deactivation of a decentralized fire protection installation (AC 230 V, 5 A)
 - Monitored line up to output module FCA1209-Z1
 - Direct connection to the monitored output line of the fire control panel

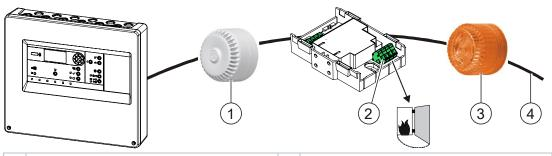
Use on addressed detector line (FC360)



1 Connections for the output

2 Connections for monitored output line

Use on monitored output line



1	Sounder (acoustic)	3	Beacon
2	Connections for the output	4	Monitored output line

2

Type Overview

Туре	Designation	Order number	Weight [kg]
FCA1209-Z1	Output module (230 V)	S54400-B124-A1	0.056

Accessories for output module FCA1209-Z1

Туре	Designation	Order number	Weight [kg]
FDCH221	Housing with cover, seal, and screws	S54312-F3-A1	0.282
A5Q00004478	M20 x 1.5 metal cable gland	A5Q00004478	0.036
A5Q00004479	M20 metal counter nut	A5Q00004479	0.006
FDCM291	Mounting foot	A5Q00003855	0.001
DBZ1190-AB	Connection terminal 0.52.5 mm² (3-pole)	BPZ:4942340001	0.001

Product documentation

Document ID Name	
A6V10393185 Installation Output Module FCA1209-Z1, Housing FDCH221	
A6V10425246 Technical Manual Output Module FCA1209-Z1	

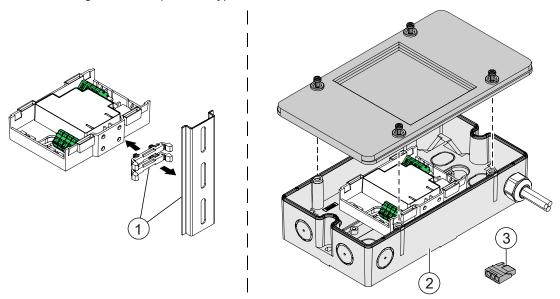
Related documents such as environmental declarations, CE declarations, etc., can be downloaded at the following Internet address:

http://siemens.com/bt/download

Mounting

Mounting options

- Series mounting on U-rail TS35 in a housing (>4.75 kg)
- In housing FDCH221 (accessory) with cover, seal, and screws for wet areas



	Series mounting on U-rail TS35 with mounting feet FDCM291	3	Use connection terminals DBZ1190-AB for shielded cables.
2	Mounting in housing FDCH221		

Disposal



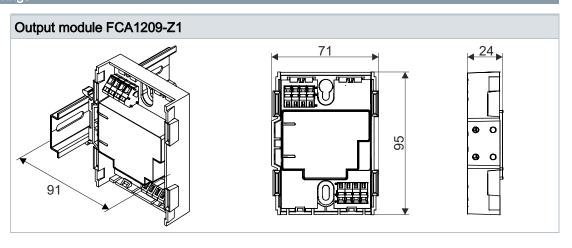
The device is considered an electronic device for disposal in accordance with the European Guidelines and may not be disposed of as domestic garbage.

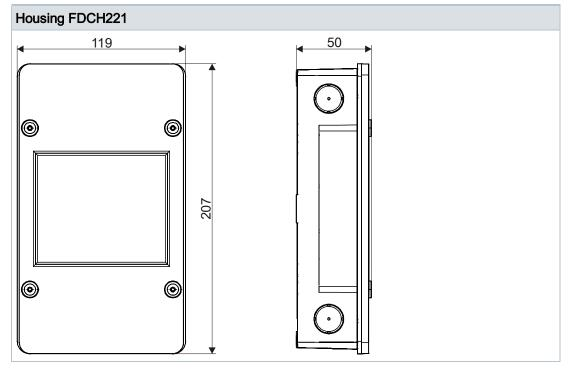
- Dispose of the device through channels provided for this purpose.
- Comply with all local and currently applicable laws and regulations.

Technical data

FCA1209-Z1			
Operating voltage / operating current	DC 14.530 V / 25 mA		
Operating current (quiescent)	Max. 0.1 mA		
Relay output (ohmic)	AC: 230 V, max. 5 A DC: 30 V, max. 5 A		
Relay coil resistance	480 Ω ±10 %		
Internal resistance of relay output	Max. 0.1 Ω		
Operating temperature	-25+65 °C		
Storage temperature	-25+65 °C		
Air humidity (non-condensing)	≤95 % rel.		
Communication protocol	Monitored output line		
Cable cross section	0.22.5 mm²		
Color Housing Housing cover Housing FDCH221	~RAL 9010 pure white Transparent matt ~RAL 9010 pure white		
Protection category (IEC 60529) When mounted on a U-rail TS35 With housing FDCH221	IP30 IP65		
Standards	EN 54-18		
Approvals • LPCB	531r/01		
System compatibility Monitored output line	FC20xx, FC72x, FC12x, FC361-xx		

Dimensional drawings







FCA1209-Z1

Siemens Schweiz AG; Theilerstrasse 1a CH-6300 Zug Technical data: see doc. **A6V10425246**

FCA1209-Z1 Input/output device for use in fire detection and fire alarm systems installed in buildings.

305/2011/EU (CPR): EN 54-18; 2014/30/EU (EMC): EN 50130-4 / EN 61000-6-3 ; 2014/35/EU (LVD): EN 60950-1; 2011/65/EU (RoHS): EN 50581

The declared performance and conformity can be seen in the Declaration of Performance (DoP) and the EU Declaration of Conformity (DoC), which is obtainable via the Customer Support Center: Tel. +49 89 9221-8000 or https://siemens.com/bt/download

DoP No.: DOP190203; DoC: No.: CED-FCA1209-Z1

Issued by
Siemens Switzerland Ltd
Smart Infrastructure
Global Headquarters
Theilerstrasse 1a
CH-6300 Zug
Tel. +41 58 724 2424
www.siemens.com/buildingtechnologies

© Siemens Switzerland Ltd, 2016 Technical specifications and availability subject to change without notice.